

The MR3003TR is dedicated to the monitoring of vibration induced by traffic and railways.

It is directly derived from the MR3003C and its primary characteristics are:

- 1 trigger input to start the measure with an external trigger
- 2 relay outputs for the connection to external devices

In the standard configuration, the MR3003TR is equipped with a 4G module and three external uniaxial velocity sensors.

Market Segments

- Traffic monitoring
- Railway monitoring
- Construction sites
- Mining/blasting



MR3003TR Traffic and Railways

The MR3003TR is a product developed specifically for the monitoring of vibration induced by traffic and railways. The MR3003TR is based on the MR3003C, and in addition it features a hardware trigger input and two relay outputs. This allows the user to:

- trigger at any time, without using the Web User Interface
- connect external devices to have immediate information/alarms related to vibration levels.

The MR3003TR can be delivered with an internal or an external triaxial velocity sensor MS2003+, or with three external uniaxial velocity sensors MS2003+, solution dedicated to the traffic and railway measurements.

Major features

- 2 relay outputs
- 1 hardware trigger input
- Wireless connectivity
- Embedded 4G module
- Embedded Web Server for easy configuration and control
- Removable SD Card Memory
- Absolute time reference (GPS)
- Power over Ethernet (PoE)
- Velocity sensors with wide dynamic range



Front view of the MR3003TR

Data acquisition

Principle 4th order delta-sigma ADC per channel

Resolution 24 bits

Sampling-rate 250, 500, 1'000, 2'000, 4'000 sps

Number of channels 3

Dimensions

Housing Aluminum, 120 x 180 x 100 mm

Weight 1.5 kg

Protection degree IP 65 (splash-proof)

Sensor

Sensor type Velocity sensor with linearized frequency response A3HV 315/1 (triaxial)

(according to DIN 45669)

Principle Geophone

Number of axes 3, in different configurations

One internal triaxial sensorOne external triaxial sensor

Three external uniaxial sensors (recommended for traffic/railway surveys)

Measuring range full scale ± 100 mm/s

Frequency range 1 - 350 Hz (linear ±10% frequency response)

Linearity/Phase According to DIN 45669 (class 1) **Cross axis sensitivity** According to DIN 45669 (<5%)

External MS2003+ triaxial

Dimensions 122 x 120 x 80 mm

Weight 1.55 kg

Connector Metallic self-latching push - pull connector

Accessories Mounting platform with levelling screws - weight: 1.9 kg

External MS2003+ single axis (horizontal or vertical)

 Dimensions
 80 x 75 x 57 mm

 Weight
 0.45 kg

 Connection
 3 m interconnection cable with metallic, self-latching push-pull connector

 Accessories
 Junction box (input for 3 single axis sensors, output like triaxial sensor)

and extension lead

Trigger input

Principle Digital Hardware trigger

Mobile connectivity

Mobile Network Internal 4G modem, fallback 3G/2G

Relay outputs

Configuration 2 output configurable relays, No/Nc

Current 2 A, 30 V DC

Alarms for relays Multiple level triggers (individually settable for each axis)

Alarm range 0.1 % to 100% full scale

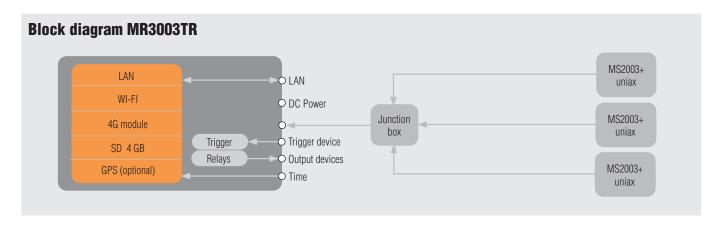
Optional alarm box

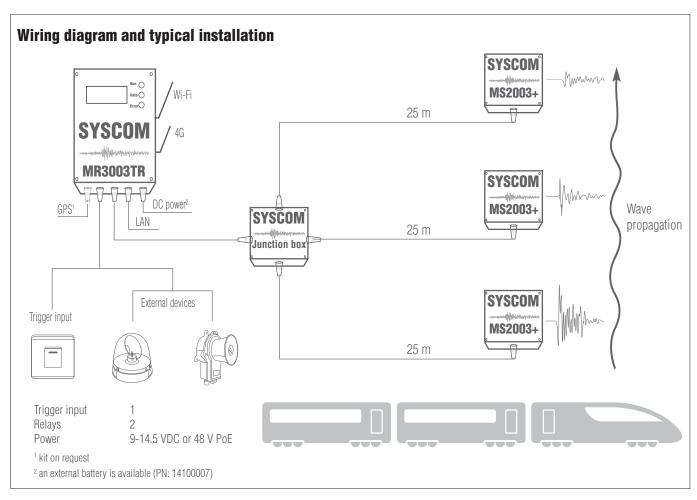
Input voltage 115-230 V Maximum input current 5 A

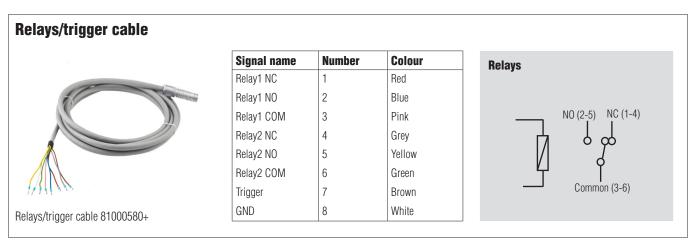
Protection degree IP 65 (splash-proof)

Please refer to the datasheet of MR3003C for all the other technical details.











Ordering information

-

MR3003TR kits

Example: **93106334-A-EU**

Kits MR3003TR with: MR3003TR recorder - 4GB Memory - WiFi - Ethernet connectivity - Embedded web server for configuration and control - Internal 4G module - 3 m Ethernet cable - 3 m relay alarm cable for hardware trigger input and for 2 relay outputs - Battery pack with internal AC/DC & cable to MR - External AC/DC converter - Carrying case for MR3003TR/battery

Internal triax: Internal triaxial velocity sensor - Horizontal mounting - MR3003TR mounting plate	93106334	х			
External triax : External triaxial velocity sensors MS2003+ - Sensor connecting cable - Sensor mounting plate	93106335		Х		х
External 3 x uniax: 3 x external vertical uniaxial velocity sensors MS2003+ - Junction box with sensor connecting cable for 3x sensors - 3x 25 m extension cable - 3x sensor mounting plates - carrying case for external sensors	93106331			х	х
4G module for Europe, Middle East, Africa and Asia	А				
4G module for North America	В				
4G module for Australia, New Zealand and South America	С				
Cables to Swiss power grid	СН				
Cables to European power grid	EU				
Cables to US power grid	US				



Accessories for traffic/railways measurements (P/N 93111097)

SYSCOM Instruments SA

Rue de l'Industrie 21 1450 Sainte-Croix SWITZERLAND

T. +41 (0) 24 455 44 11 F. +41 (0) 24 454 45 60

 ☐ www.syscom.com

scs scs.syscom-instruments.com

info@syscom-instruments.com